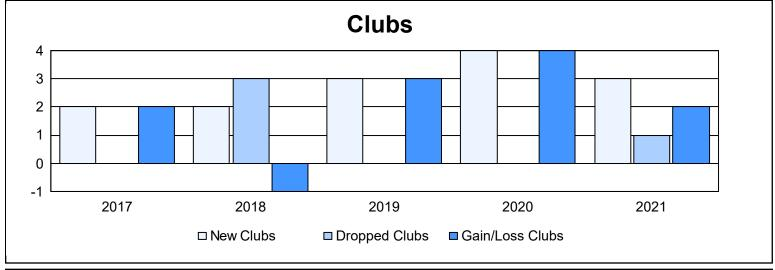
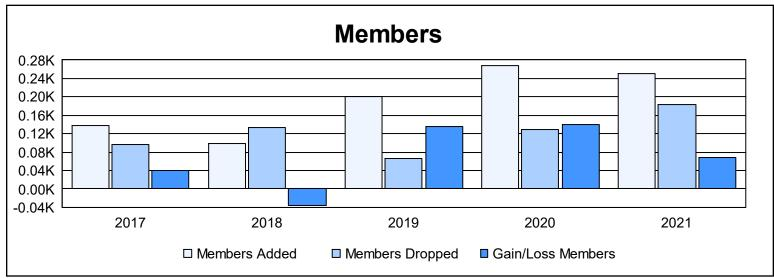
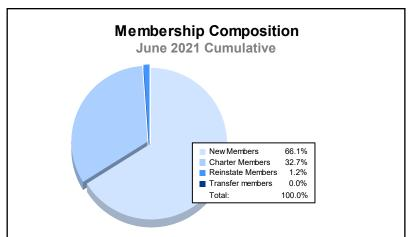
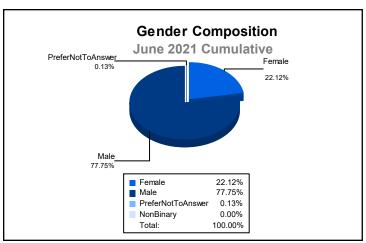
District 403 A3 As of June 2021 Cumulative

Year	New Clubs	Dropped Clubs	Gain/ Loss Clubs	New Members	Charter Members	Reinstate Members	Transfer Members	Total Member Added	Total Members Dropped	Gain/ Loss Members
2016-2017	2	0	2	84	47	6	1	138	97	41
2017-2018	2	3	-1	48	46	4	0	98	134	-36
2018-2019	3	0	3	79	100	19	3	201	66	135
2019-2020	4	0	4	113	119	29	7	268	129	139
2020-2021	3	1	2	166	82	3	0	251	183	68
Average	3	1	2	98	79	12	2	191	122	69









MBR0065 Page 2 of 2 5/10/2022 2:55:28AM